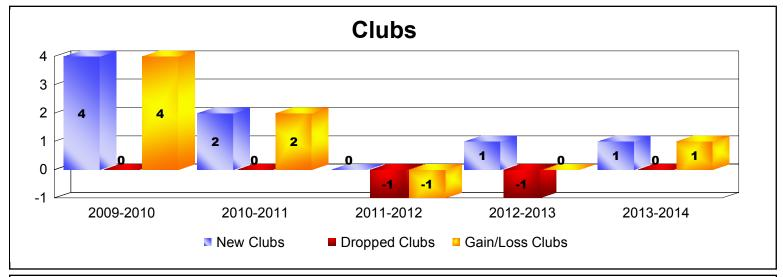
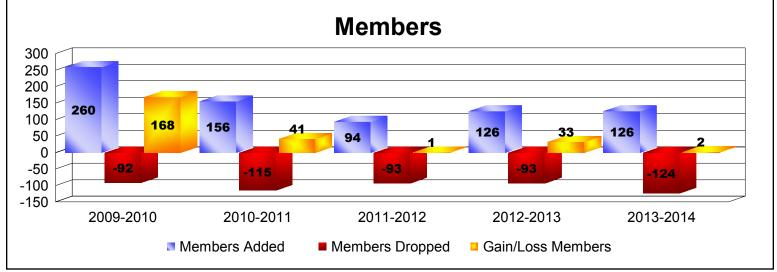
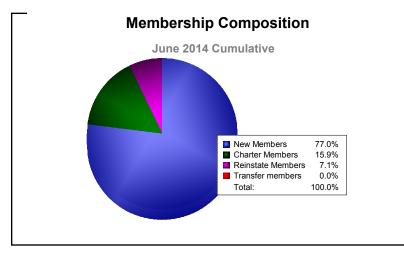
District D 5

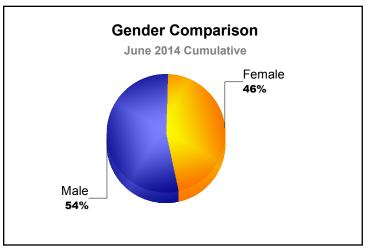
As of June 2014 Cumulative

Year	New Clubs	Dropped Clubs	Gain/ Loss Clubs	New Members	Charter Members	Reinstate Members	Transfer Members	Total Member Added	Total Members Dropped	Gain/ Loss Members
2009-2010	4	0	4	80	148	29	3	260	-92	168
2010-2011	2	0	2	71	80	4	1	156	-115	41
2011-2012	0	-1	-1	92	0	2	0	94	-93	1
2012-2013	1	-1	0	99	22	3	2	126	-93	33
2013-2014	1	0	1	97	20	9	0	126	-124	2
Average	2	0	1	88	54	9	1	152	-103	49









MBR0065 Page 1 of 1 9/2/2014 12:32:35PM